

Model: MY10 Modular



General Data		
Power	10 W	
LED type	CREE LED	
Luminous flux	900lm	
ССТ	3000K or 4000K as standard.Different CCT upon request.	
CRI	80+	
Beam angle	12° / 24° / 36°	
Dimension	Ø50X75mm	
Cut out dia.	-	
Weight (kgs)	0.90 Kgs	
Lamp Life	50000 hrs	
SDCM	<5	
Oper. Temp.	C -10° +45°	
Certifications	CE, RoHS	
Trim Color	Black	
Dimming	1-10V/DALI	
Construction Data		
IP rating	20 Indoor	
Housing	Solid aluminum housing CNC machined body	
Protection finishing	passivated (anodizing) anti-corrosion finishing	
Glass	Tempered glass diffuser	
Loading capacity	1	
Cable Gland	IP20	
Gasket	Silicone rubber gasket	

Electrical Data	
Input voltage AC 220V 50/60hz	
Cable Cable gland	

Accessories Mounted Accessory / Clip /

APPLICATIONS

High output LED 10W LEDlamp with driver, can be used with wide range of trims to suite different applications and lightiing solutions.

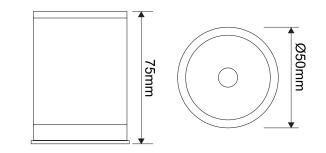
PRODUCT DESCRIPTION

Modular high out put 10W LED lamp attached to aluminuim heat sink and remote driver, suitable to use with our Modular down light range, comes with 300 K, 4000K color tempretures, and 40° beam angles with excellent color rendering 80 Ra. optional dimming 1-10 V or Dali on request

FIXTURE CONSTRUCTION

Aluminum refelector, and die cast aluminuim heat sink and electronic driver.

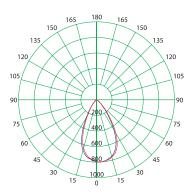
Dimension Drawing

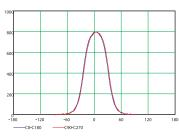


Lamp Options Part Number CCT MV10312 3000 K

3000 K	12°
4000 K	12°
3000 K	24°
4000 K	24°
3000 K	36°
4000 K	36°
	4000 K 3000 K 4000 K 3000 K

Photometric Data





Beam angle